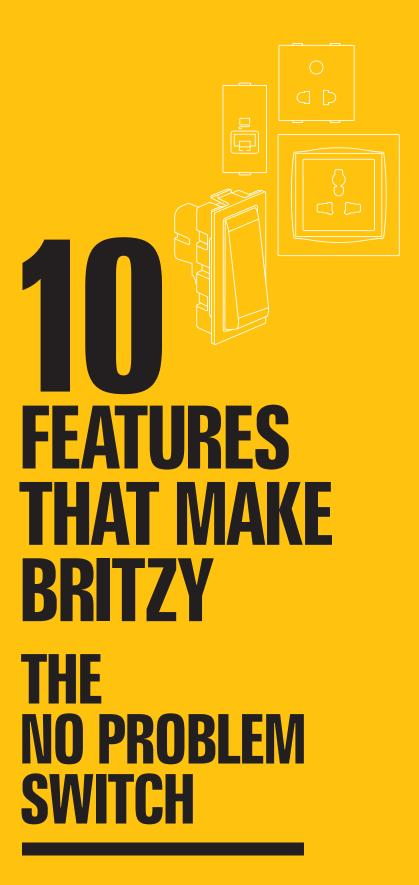
La legrand®

THE
NO PROBLEM
SWITCH.
NOW WITH
COLOUR PLATES.



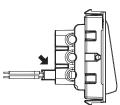




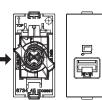
SWITCH



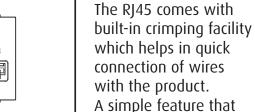
Switches that'll never get stuck in normal operation

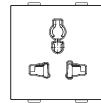


A smart way to save power



Quick and easy wiring





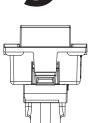
One socket fits all



multi-strand sockets accommodate all your gadgets — from mobile chargers to laptop chargers, Britzy fits all.

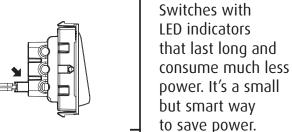
Protection from shock

All terminals and screws on switches and sockets are fully shrouded, ensuring no accidental contact and protection from shock.



Easy to install

The flexible clip-on mechanism enables easy installation or uninstallation on the plate frame. We've made it as simple as possible.



Britzy switches

are built to last over

1,00,000 operations. That's more than the

ISI standard of 40,000.

They don't get stuck

either, so there's no

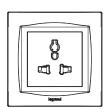
wear and tear.



No sparks, no stress

The switches and sockets are thoughtfully crafted using high grade materials for spark-free operation.

saves time and effort.



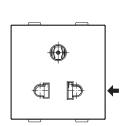
Sturdy frames for strong hold

The strong and sturdy frames of a Britzy switchboard won't allow the sockets to fall off the plugs. It's quality you can

always rely on.

Easy-to-follow instructions

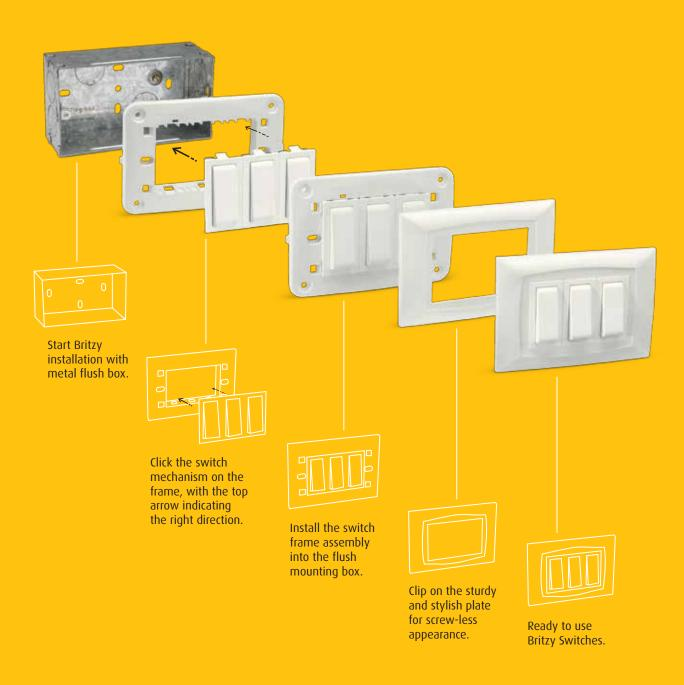
Mounting indications make sure you fix the switches and accessories the right way. There's no room for error.



Child-proof shutters

Britzy sockets are equipped with safety shutters that ensure your child's safety. Now there's one less reason to worry.

SMART TO INSTALL MECHANISM



RANGE

Britzy offers a complete and customizable range of products. With switches and sockets, blank plates, data and voice connectors, electronic functions like fan regulators and buzzers, hotel functions and more, the range can easily be adapted to any kind of interiors. Perfect for your office, store and home.



Euro US socket



DP Switch 20 A, 32 A



6/16 A socket



Switch 6 A, 16 A



Bell push with indicator - 1 module



Multi-standard socket



Switch 6 A two-way



Bell push with indicator - 2 module



Universal socket 6 A - 3 pin



Switch with indicator 6 A, 16 A, 25 A



Fan regulator - 1 module



Fan regulator - 2 module



Dimmer



Flat indicator red



Key card Switch 16 A



RJ 11 Telephone socket



Buzzer



DND internal unit



Double RJ 11 Telephone socket



Bell call indicator



DND external unit



RJ 45



Skirting light



TV socket

























Technical data p. 13-14

SWITCHES

- · All switches are ISI marked as per latest IS 3854:1997
- Finger-proof terminal for protection against accidental contact
- · Laser marking for easy identification

PACK	CAT. NOS		No. of modules
20 /200	6734 01	6 A Switch SP 1 way	01
20 /200	6734 02	6 A Switch SP 2 way	01
20 /200	6734 03	6 A Switch SP 1 way with Indicator	01
20 /200	6734 11	16 A Switch SP 1 way	01
20/200	6734 12	16 A Switch SP 2 way	01
20 /200	6734 13	16 A Switch SP 1 way with indicator	01
20/200	6734 24	25 A Switch SP 1 way with indicator	01
10/100	6734 25	20 A DP Switch with indicator	02
10/100	6734 26	32 A DP Switch with indicator	02

SOCKETS

- Confirming to IS 1293:2005
- Shuttered socket for child safety
- · Shutter open only with phase and neutral insertion simultaneously

CAT. NOS			No. of modules
6734 52	00	6 A 3 pin Universal socket	02
6734 53		Euro US socket	01
6734 55	800	6/16 A socket 3Pin	02
6734 56		25 A socket 3Pin	02
6734 54	100	Multistandard socket	02
	6734 53 6734 55 6734 56	6734 53 6734 55 6734 56	6734 52 6734 53 6734 55 6734 55 6734 56 6734 56 25 A socket 3Pin

DAIA & VUICE							
20 /200	6734 41	8 4	RJ11 telephone socket	01			
20/200	6734 44	a de la companya de l	Double RJ11 telephone socket	01			
20 /200	6734 45		RJ45 Cat 6 computer socket	01			

PUSH BUTTONS

20 /200	6734 04	6 A Be ll push with indicator	01
10/100	6734 06	6 A Be ll push with indicator	02

тепе	wer	anı e	neu	
	1161	ס מוע	UUN	

2	0 /200	6734 46	•	TV socket	01	
---	---------------	---------	---	-----------	----	--







6734 31



6734 07









6734 82



Technical data p. 15-16

5/50

6734 77

- Stripping template for exact length of insulation
- Fan regulators with safety capacitors for absorbing high surge

BUZZ	ER		
PACK	CAT. NOS		No. of modules
20/200	6734 40	Buzzer 230V	01

INDICATOR							
PACK	CAT. NOS			No. of modules			
20 /200	6734 75	I	Flat indicator red	01			

16A Key card switch

Keyfob credit card size for 6734 80

DND external unit

02

02

02

DIMMER & REGULATOR						
5 /50	6734 31		Fan regulator 100W	01		
10 /100	6734 30		Fan regulator 100W	02		
5/50	6734 33		Light dimmer 400W	01		

5 /50	6734 31	Fan regulator 100W	01
10 /100	6734 30	Fan regulator 100W	02
5/50	6734 33	Light dimmer 400W	01

		 RB" INDICATOR TROL UNIT	8
10/100	6734 81	DND internal unit	

KEY CARD SWITCH

6734 80

6734 83

6734 82

1/10

1/10

10/100

20/200	6734 07		Bell call indicator	01		
MOT	OR ST	ARTE	R			
10/100	6734 66		25 A Motor starter	02		
SKIRTING LIGHT						

Skirting light

ACCESSORIES					
20/200	6734 71	[0]	Cable outlet	01	
20 /200	6734 90		Blanking plate	01	
10/100	6734 72		Blanking plate	02	

02













Selection chart p. 12

WHITE PLATES WITH FRAME

Sleek and curvy plates with elegant looks comes with sturdy support frame for solid strength

PACK	CAT. NOS		Dimensions
20/200	6734 91	Plate & Frame 1 module	86 x 86
20/200	6734 92	Plate & Frame 2 modules	86 x 86
10 /100	6734 93	Plate & Frame 3 modules	121 x 86
10 /100	6734 94	Plate & Frame 4 modules	146 x 86
5 /50	6734 96	Plate & Frame 6 modules	224 x 86
5 /50	6734 98	Plate & Frame 8 modules	245 x 86

WHITE PLATES WITH FRAME

		ALES ANTILL LUVINE	
PACK	CAT. NOS		Dimensions
5 /25	6734 95	Plate & Frame 4 x 2 modules	146 x 172
10	6734 97	Plate & Frame 12 modules	224 x 172
10	6734 99	Plate & Frame 16 modules	245 x 172

Plate & Frame 18 modules will be shortly introduced











Dimensions





PACK

CAT. NOS



Selection chart for boxes and mechanisms p. 12

FLUSH MOUNTING BOXES-METAL

 Boxes are with top, bottom, side and back wall knockout for conduit entry from any direction

entry from any direction Possible to break open knockout without any special tool			10/50	6890 70		P l astic surface box	86 x 86 x 45		
PACK	CAT. NOS			Dimensions			•	1 & 2 modules	
40	6890 60		Metal flush box 1 & 2 modules	75.7 x 75.7 x 50.8	5/35	6890 71		Plastic surface box 3 modules	121 x 86 x 45
40	6890 61		Metal flush box 3 modules	98.9 x 75.7 x 50.8	5/25	6890 72	TO THE REAL PROPERTY.	Plastic surface box 4 modules	146 x 86 x 45
40	6890 62		Metal flush box 4 modules	136 x 75.7 x 50.8	1/10	6890 73	100 mg	Plastic surface box 6 modules	224 x 86 x 45
40	6890 63		Metal flush box 6 modules	213.4 x 75.7 x 50.8	2/10	6890 74	Prof	Plastic surface box 8 (2 rows x 4)	146 x 172 x 45
20	6890 64	0000	Metal flush box 8 (2 rows x 4) modules	136.6 x 136.8 x 61				modules	
40	6890 65	\$ 5 ° ° ° ° ° ° ° ° ° ° ° ° ° ° ° ° ° °	Metal flush box 8 modules	231.2 x 75.7 x 50.8	1/10	6890 75	100000	Plastic surface box 8 modules	245.2 x 86 x 45
10	6890 66	0000	Metal flush box 12 (2 rows x 6) modules	215 x 145.3 x 61.2	1/10	6890 76	0000	Plastic surface box 12 (2 rows x 6) modules	224 x 172 x 45
10	6890 67	0 0 0	Metal flush box 16 (2 rows x 8) modules	232.8 x 147.4 x 61.2	1/10	6890 77		Plastic surface box 16 (2 rows x 8) modules	245.2 x 172 x 45

Metal flush box & Plastic surface box 18 modules will be shortly introduced



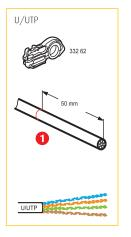
	BOXES			PLATES	
Modules	Metal flush boxes		Plastic surface box	kes	White
	HxWxD		HxWxD		
1 module	6890 60 75.7 x 75.7 x 50.8		6890 70 86 x 86 x 45		6734 91 86 x 86
2 x 1 modules	6890 60 75.7 x 75.7 x 50.8		6890 70 86 x 86 x 45		6734 92 86 x 86
2 modules					
1 + 2 modules 2 + 1 modules	6890 61 98.9 x 75.7 x 50.8		6890 71 121 x 86 x 45		6734 93 121 x 86
3 x 1 modules					
1 + 1 + 2 modules	6890 62 136 x 75.7 x 50.8		6890 72 146 x 86 x 45	No.	6734 94 146 x 86
2 + 2 modules 4 x 1 modules		Ť		Ť	
6 x 1 modules	6890 63 213.4 x 75.7 x 50.8		6890 73 224 x 86 x 45	100 P. 11	6734 96 224 x 86
8 x 1 modules	6890 65 231.2 x 75.7 x 50.8		6890 75 245.2 x 86 x 45	1000 m	6734 98 245 x 86
8 (2 rows x 4) modules	6890 64 136.6 x 136.8 x 61	000	6890 74 146 x 172 x 45	Property of the state of the st	6734 95 146 x 172
12 (2 rows x 6) modules	6890 66 215 x 145.3 x 61.2	6000 6000 6000 6000 6000 6000	6890 76 224 x 172 x 45	P O O O	6734 97 224 x 172
16 (2 rows x 8) modules	6890 67 232.8 x 147.4 x 61.2	00000	6890 77 245.2 x 172 x 45		6734 99 245 x 172

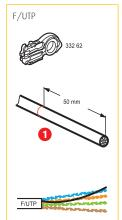
All sizes are H x W x D in mm

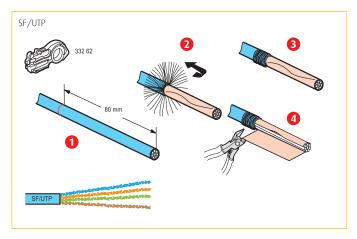


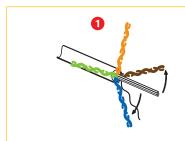
■ TECHNICAL DATA RJ45 Cat.No 6734 45

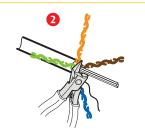
UTP (Cat 6	6734 45

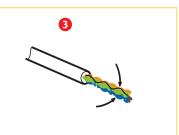




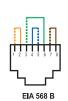


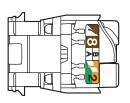


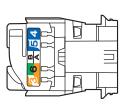


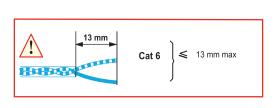










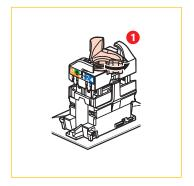


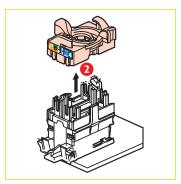




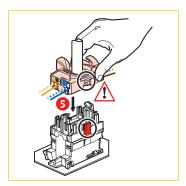


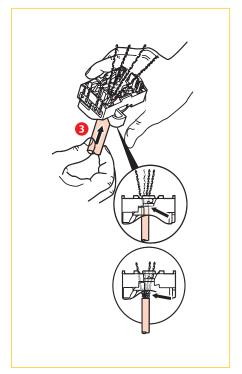
■ TECHNICAL DATA RJ45 (continued) Cat.No 6734 45

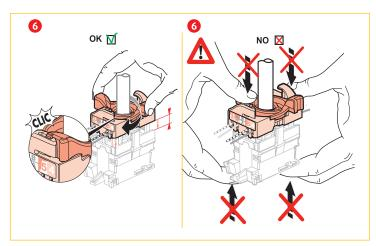


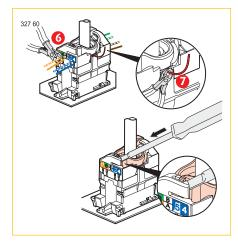












A SAFETY INSTRUCTIONS



This product should be installed in line with installation rules, preferably by a qualified electrician. Incorrect installation and use can lead to risk of electric shock or fire.

Before carrying out the installation, read the instructions and take account of the product's specific mounting location.

Do not open up, dismantle, alter or modify the device except where specifically required to do so by the instructions. All Legrand products must be opened and repaired exclusively by personnel trained and approved by Legrand.

Any unauthorised opening or repair completely cancels all liabilities and the rights to replacement and guarantees.

Use only Legrand brand accessories.

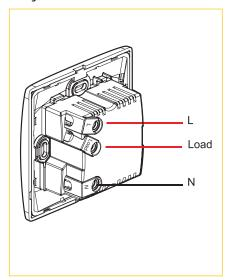


■ TECHNICAL DATA KEY CARD SWITCH Cat.Nos 6734 80 - 6734 83

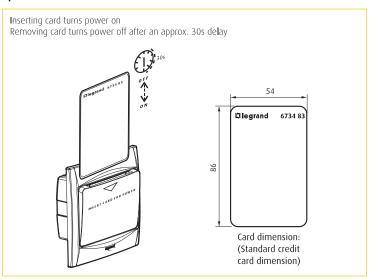
Characteristics

16 A max
16 A / 230 V~μcosφ = 1 4 A / 230 V~μcosφ = 0.6

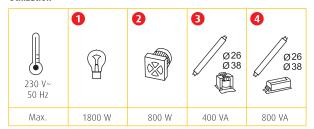
Wiring



Operation



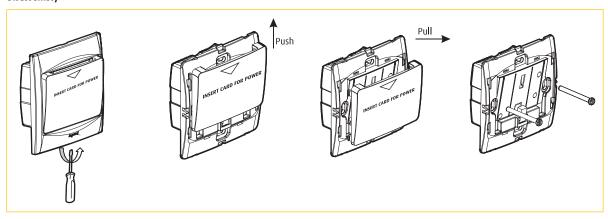
Utilization



- 1. 1800 W incandescent or halogen with ferromagnetic transformer.
- 2. 800 W inductive (motor).
- 3. 400 VA compensated fluorescent.
- 4. 800 VA fluorescent with electronic ballast.

Important: For load higher than indicated in the above table, use a contactor.

Disassembly





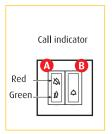
■ TECHNICAL DATA HOTEL BEDROOM CALL INDICATOR AND INTERNAL CONTROL UNIT Cat.Nos 6734 81 / 6734 82

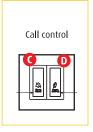
Characteristics

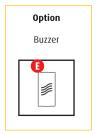


Voltage			Audible signal
230 V~ 50 Hz	2 x 2.5 mm²	- 5 °C + 40 °C	230 V~ / 250 mA 70 - 90 dB

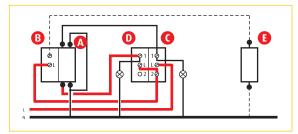
Description





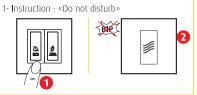


Wiring



Operation



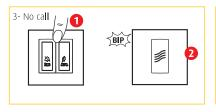






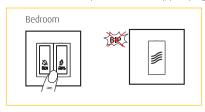






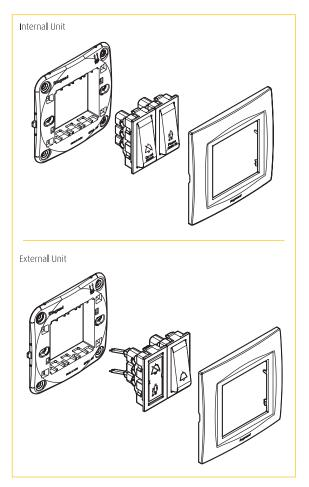


Note: If both buttons are pressed simultaneously, priority is given to the «don't disturb» call





Assembly



BILL SWITCHES

THE NO PROBLEM STORY

There is a reason why Britzy is the No Problem Switch. Imagine no more confusion at the switchboard thanks to crystal clear laser markings indicating the functions. Imagine never having to worry about the safety of your kids around sockets. Most importantly, imagine performance that lasts for over 1,00,000 clicks and looks great on your wall. Britzy thought about all the little things you didn't think about so you wouldn't need to fret about them later on, especially when using the wiring accessories.

A lot of attention goes into every switch we make to ensure safety and comfort. These small conveniences make Britzy a great switch with the safety and quality standards you expect from Legrand. As a world leader in wiring accessories with 70 years of experience and a market presence across 180 countries, Legrand leverages its knowledge, experience and best practices from across the globe to offer products that create an enhanced user experience. With Britzy, we bring you the ideal combination of design, performance, simplicity and class.



HEAD OFFICE

61 & 62, 6th Floor, Kalpataru Square, Kondivita Road, Off Andheri-Kurla Road, Andheri (E), MUMBAI - 400 059. Tel: (022) 3041 6200 | Fax: (022) 3041 6201 Website: www.legrand.co.in

REGIONAL SALES OFFICES

A-25, Mohan Co-operative Industrial Estate, Mathura Road, **NEW DELHI** - 110 044. Tel: (011) 2699 0028 / 29 / 30, 3990 2200

Fax: (011) 2699 0047

Bhakta Towers, 2nd & 3rd Floor, Plot No. KB 22, Salt Lake, Sector - 3, **KOLKATA** - 700 098. Tel: (033) 4021 3535 / 36 Fax: (033) 4021 3537

34, 3rd Floor, Kalpataru Square, Kondivita Road, Off Andheri-Kurla Road, Andheri (East),

MUMBAI - 400 059. Tel: (022) 3385 6200 Fax: (022) 3385 6201

Gee Gee Universal, 8th Floor, Door No. 2, 18/1 & 18/2, McNichols Road, Chetput, **CHENNAI** - 600 031. Tel: (044) 3024 7200, 2836 4165 / 67 / 68

Fax: (044) 2836 4169

205-208, 2nd Floor, Block - II, White House, Kundan Bagh, Begumpet, HYDERABAD - 500 016.

Tel: (040) 2341 4398 / 67 Fax: (040) 6636 6974

BRANCH OFFICES

SCO 1-2-3, Second Floor, Sector 17B, **CHANDIGARH** - 160 017. Tel: (0172) 305 8631 / 32 / 33 / 34 / 35 Fax: (0172) 501 9008

507-510, Vth Floor, Soni Paris Point, Jai Singh Highway, Banipark, JAIPUR - 302 016. Telefax: (0141) 511 3129

504, Sakar IV, Opp. M. J. Library, Ellis Bridge, AHMEDABAD - 380 006. Gujarat Tel: (079) 2658 6561 / 2 Fax: (079) 2658 6563

402, Swastik Chambers, Near Ashwamegh Marriage Hall, Behind HP Petrol Pump, Off Karve Road, Erandwane, PUNE - 411 004. Tel: (020) 6729 5600 / 601

Fax: (020) 6729 5604

IInd Floor, Al-Latheef Building, 2/1, Union Street, Off Infantry Road, **BANGALORE** - 560 001. Tel: (080) 2286 1081, 4113 3293 / 4 Fax: (080) 2286 1078

No. 36/2178, Syda Building, 2nd Floor, Kaloor - Kadavanthra Road, Kaloor, **KOCHI** - 682 017 Tel: (0484) 234 2921, 658 0921 Fax: (0484) 233 392

B-15, Thirumalai Towers, IV-D, Fourth Floor, 723. Avanashi Road, **COIMBATORE** - 641 018. Tel: (0422) 650 2728, 222 3634 / 0283 Fax: (0422) 222 3164

Plot No.95, II Floor, Shreyash Heights, Ramdas Peth, VIP Road, **NAGPUR** - 440 010. Tel: (0712) 662 7857 / 58 Fax: (0712) 662 7859

204-205, Megapolis Square, 579, M G Road, INDORE - 452 001.

Tel: (0731) 393 1650 / 51 / 52 Fax: (0731) 393 1653

MF-2, Datta's Lords House, Jammi Chettu Street, VIJAYAWADA - 520 010. Tel: (0866) 661 1393, 664 6393

Fax: (0866) 669 9393

AREA OFFICES

ABC Business Club 16, Tagore Villa, Chakrata Road, **DEHRADUN** - 248 001. Uttaranchal. Tel: (0135) 271 5189 / 248 001

Cabin No.104/105, Trade Point, Ground Floor, Saran Chamber 1, 5, Park Road, Hazratganj, **LUCKNOW** - 226 001. Tel: (0522) 223 9044 / 7285 Fax: (0522) 223 9124

Cabin No. 9, Second Floor, Madhok Trade Centre, Madhok Complex, Ferozpur Road, **LUDHIANA - 141 001.** Tel/Fax No: (0161) 277 0301 / 304 House No. 97, Ground Floor, Rajgarh Main Road, Opp. City Heart Nursing Home, **GUWAHATI** - 781 007. Tel: (0361) 245 8498

94, Udham Singh Sarani, Ground Floor, Ashrampara, **SILIGURI** - 734 001. Tel: 94341 91635 / 98009 77780

Prime Plaza, 2nd Floor, 1st Main, Girls High School Road, Near PNB, Deshpande Nagar, HUBLI - 580 029.

Mobile Nos: 98807 64338 / 98807 64339

Aparna Towers, 1st Floor, 2/3, Bypass Road, MADURAI - 625 010. Telefax: (0452) 230 8414

404, Eshwar Plaza, Dwaraka Nagar, Main Road, VISHAKHAPATNAM - 530 020. Tel: (0891) 663 5652 Fax: (0891) 663 9363

Plot No. 359. Saheed Nagar, 2nd Floor, BHUBANESWAR - 751 007. Tel: (0674) 254 0623



customer.care@legrand.co.in